

THE RESIDENCE





Computer generated image

Pg 2 Pg 3



To the sea...

A walk along the Hythe beachfront is restorative in its pure simplicity: expanses of shingle shoreline, weatherboarded boat sheds, historic Martello towers and the coast's distinctive sound mirrors. Why not time your arrival at Fisherman's Beach as the day's catch is being brought to shore, watch the white sails billow in the breeze outside Hythe & Saltwood Sailing Club or stop at Hythe's Imperial Hotel for luxurious spa treatments, a round of golf or afternoon tea?

Hythe's wide promenade links to
Sandgate and on to Folkestone – the
latter home to the award-winning
Rocksalt restaurant, which wows with
its menu and panoramic harbour views.
Alternatively, head in the opposite
direction for the wild, windswept
beauty of the Hythe Ranges and three
miles of sandy shoreline at Dymchurch.

Pg 4 Pg 5



Shop & social

Inland highlights are just as alluring as by the sea. Hide and Fox restaurant in Hythe's Saltwood enclave is where Kentish-born chef Allister Barsby has already won a Michelin star for his outstanding cuisine, while Unit 1 near the canal features innovative pop-up street food vendors and a bar stocked with locally-brewed beer made from Hythe hops.

Hythe High Street is one of the best in Kent – run by locals, for locals. The twice monthly farmers' market is a wonderful place to stock up on local produce and specialty goods, while the street itself is lined with independent, creative and curious stores. Shop everything from homewares, flowers and fashion to beauty, books and fine chocolates. Extend your browsing time with a visit to The Malthouse – a mix of antique, collectable, art and craft stalls under one roof – before completing your weekly shop at Hythe's Waitrose.


Although it is hard to tire of Hythe, there is much to see in the close vicinity. Take a nostalgic trip on the Romney, Hythe & Dymchurch Railway, spot wildlife at Samphire Hoe nature reserve or wonder at the 100 square miles of Romney Marsh wetlands. Also close by are Port Lympne Safari Park and Brockhill Country Park.



The Hythe Imperial Hotel

Hythe is one of the five original Cinque Ports, together with Dover, Sandwich, Hastings and New Romney. Up until the 14th century, the town served as a centre of naval excellence at the command of royalty, complemented by the Royal Military Canal – a 28-mile Napoleonic-era defensive moat built to deter invasion. The legacy is to be enjoyed every day, with a host of heritage buildings to explore, a rich history to learn and waterside vistas to enjoy.

Pg 6 Pg 7



Ground Floor

Block A: Apartments: 1, 2, 6 & 7 **Block B:** Apartments: 11, 12, 16 & 18





69 m² / 743 ft²

Apartment 7 & 17

Living / Kitchen / Dining	6.0 x 6.2 m	19′ 8″ x 20′ 4″
Bedroom 1	3.2 x 3.7 m	10′ 6″ x 12′ 2″
Bedroom 2	2.8 x 4.2 m	9′ 2″ x 13′ 9″
Garden	26 m²	283 ft ²

59 m² / 635 ft²

Apartment 6 & 16

Living / Kitchen / Dining	3.3 x 7.2 m	10' 10" x 23' 7"
Bedroom 1	4.2 x 3.0 m	13′ 9″ x 9′ 10″
Bedroom 2	2.9 x 3.2 m	9′ 6″ x 10′ 6″
Garden	8 m²	88 ft²

58 m² / 622 ft²

Apartment 2 & 12

Living / Kitchen / Dining	3.2 x 7.2 m	10′ 6″ x 23′ 7″
Bedroom 1	4.1 x 3.0 m	13′ 5″ x 9′ 10″
Bedroom 2	2.9 x 3.2 m	9′ 6″ x 10′ 6″
Garden	8 m²	83 ft²

69 m² / 743 ft²

Apartment 1 & 11

Living / Kitchen / Dining	6.0 x 6.2 m	19′ 8″ x 20′ 4″
Bedroom 1	3.2 x 3.7 m	10' 6" x 12' 2"
Bedroom 2	2.8 x 4.2 m	9′ 2″ x 13′ 9″
Garden	7 m²	78 ft²

First Floor

Block A: Apartments: 3, 4, 8 & 9 **Block B:** Apartments: 13, 14, 18 & 19





67 m² / 720 ft²

Apartment 9 & 19

Living / Kitchen / Dining	6.0 x 5.0 m	19′ 8″ x 13′ 9″
Bedroom 1	3.2 x 3.7 m	10′ 6″ x 12′ 2″
Bedroom 2	2.8 x 4.2 m	9′ 2″ x 13′ 9″
Balcony	6 m²	64 ft²

56 m² / 605 ft²

Apartment 8 & 18

Living / Kitchen / Dining	3.3 x 6.0 m	10′ 10″ x 19′ 8″
Bedroom 1	4.2 x 3.0 m	13′ 9″ x 9′ 10″
Bedroom 2	2.9 x 3.2 m	9′ 6″ x 10′ 6″
Balcony	7 m²	71 ft²

55 m² / 593 ft²

Apartment 4 & 14

Living / Kitchen / Dining	3.2 x 6.0 m	10′ 6″ x 19′ 8″
Bedroom 1	4.1 x 3.0 m	13′ 5″ x 9′ 10″
Bedroom 2	2.9 x 3.2 m	9′ 6″ x 10′ 6″
Balcony	7 m²	71 ft²

67 m² / 720 ft²

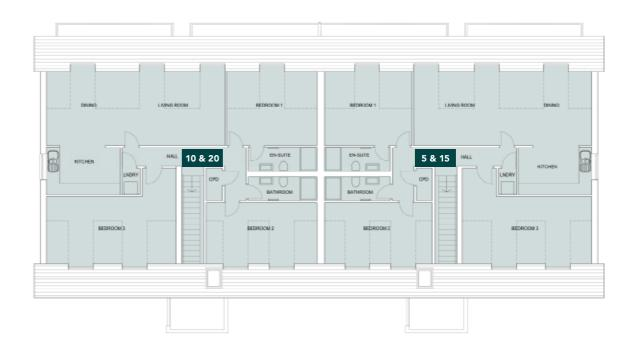
Apartment 3 & 13

Living / Kitchen / Dining	6.0 x 5.0 m	19′ 8″ x 13′ 9″
Bedroom 1	3.2 x 3.7 m	10' 6" x 12' 2"
Bedroom 2	2.8 x 4.2 m	9′ 2″ x 13′ 9″
Balcony	6 m²	64 ft²

Second Floor

Block A: Apartments: 5 & 10 **Block B:** Apartments: 10 & 20





116 m² / 1246 ft²

Apartment 10 & 20

Living / Kitchen / Dining	8.3 x 5.8 m 27′ 4″ x 19′ 0
Bedroom 1	4.2 x 3.5 m 13′ 10″ x 11′ 5
Bedroom 2	5.2 x 2.9 m 16′ 12″ x 9′ 4″
Bedroom 3	6.1 x 4.5 m 19′ 11″ x 14′ 8

115 m² / 1236 ft²

Apartment 5 & 15

Living / Kitchen / Dining	8.3 x 5.8 m	27′ 4″ x 19′ 0″
Bedroom 1	4.1 x 3.5 m	13′ 5″ x 11′ 5″
Bedroom 2	5.1 x 2.9 m	16′ 8″ x 9′ 4″
Bedroom 3	6.1 x 4.5 m	19′ 11″ x 14′ 8″

Pg 10 Pg 11

Specification



Computer generated image

Kitchens

- Contemporary German soft closing kitchen cabinets and drawers.
- German laminate work surfaces, 40mm thick with 100mm up stand.
 Full height splash back behind hob.
- LED feature lighting to underside of wall cabinets.
- LED down lighters to kitchen area.
- Blanco Composite single bowl sink with mixer tap.
- Bosch built in single multi-function oven.
- Bosch 4 zone ceramic hob.
- Bosch integrated extractor.
- Bosch integrated dishwasher.
- Blaupunkt integrated fridge/freezer.
- Fully integrated washer-dryer.

Bathrooms

- White wash hand basin with mixer tap on wall mounted unit with storage cupboards below.
- White wall mounted toilet with soft seat and concealed system.
- White bath with thermostatic built in mixer (apartments 1, 3, 7, 9, 11, 13, 17 and 19 only).
- Glass shower enclosure.
- Rain shower head and shower hand set, both with thermostatic controls to en-suites and bathrooms.
- Mirror over wash basin with LED lights , demister and capacitive sensor.

Electrical & Lighting

- White Moulded sockets from the Premera range by Eaton offering a modern aesthetically edged styled appearance.
- Audio and video access control system from individual flats to main entrance. Each apartment to include a door bell system and wireless portable chime kit.
- Extract fans in bathrooms and en suites concealed within the ceiling voids with run-on timers connected to the local lighting circuit.
- The developer will order, instruct and pay for the incoming telephone lines and fibre optic cables for broadband internet via BT and/or Virgin Media.
- Telephone outlet box in each apartment lounge for master telephone point.
- Flush square outlet box in each apartment living room and Main Bedroom for Virgin Cable TV Broadband.
- White ceiling pendant light fittings to bedrooms.
- Circular recessed LED luminaries with white bezel to Bathroom, En-suites and kitchen.
- Circular recessed LED luminaries with Chrome bezel to Lounge/Dining and circulation spaces.
- All lights are dimmable.

Pg 12 Pg 13

Interior Finishes

- Contemporary solid core internal doors with a veneer finish in charcoal grey.
- Stainless steel internal door furniture throughout.
- Luxury vinyl floor planks with wood effect to Kitchen/Living area, Bedrooms and Entrance Hall.
- Porcelain floor tiles to Bathrooms and En Suites.
- Full height ceramic wall tilling to Bathrooms and En Suites with feature tiled panel to rear of the bath and shower.
- White painted walls and ceilings throughout.
- White painted skirting and architraves.

Heating

- Under floor electric mat heating to Lounge/Dining, Kitchen, Bathroom, En-suites and Hall/Entrance.
- Oil fired contemporary style panel heaters to Bedrooms.

Security & Fire Safety

- Audio and video access control system from individual flats to main entrance doors.
- CCTV camera coverage of all external areas.
- Pathways illuminated by bollards.
- Individual apartment door viewers.
- Mains fed smoke/heat detectors with battery back up.

External Finishes

- Insulated Sto rendered walls in cream.
- Anthracite grey UPVC double glazed windows and doors.
- Multi point locking entrance and balcony doors.
- Decking to balconies.
- Paving to private patio gardens.
- External lighting to terrace and balconies.
- Wall/fenced private gardens to frontage.
- Electrical vehicle charge points. *Subject to connection to provider

Communal Facilities

- Landscaped gardens.
- Gated entrance to the site.
- Illuminated access pathways.
- Designated parking space for each apartment.

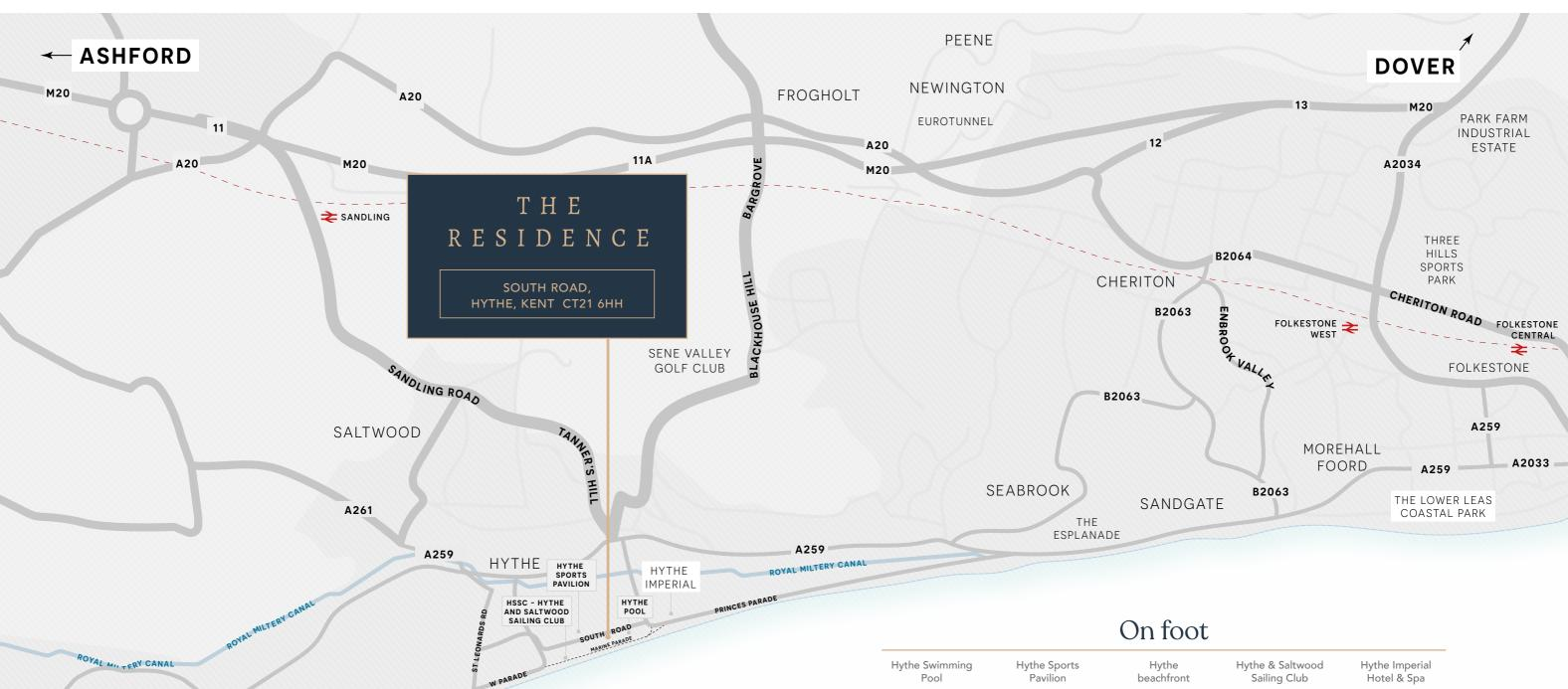
Optional Upgrades

Built in wardrobes.



Computer generated image

Pg 14 Pg 15



Travel times

Hythe presents the perfect coastal escape, with miles of shoreline to explore on foot and by car. The Residence occupies a most central position in the town, with the area's best amenities within walking distance. Train stations at Sandling and Folkestone are ready and waiting for when residents want to spread their wings, with both stations in Folkestone serviced by high speed trains to London and mainland Europe.

2 minutes 5 minutes 3 minutes By car Sene Valley Sandling Folkestone Ashford Sandgate Golf Club Designer Outlet train station Harbour Arm 5 20 26 By train (departing from Sandling station) Ashford Tonbridge London Bridge Folkestone London Central International St. Pancras 54 8 12 minutes 1h23mins 50



Computer generated image

Pg 18 Pg 19

SOUTH ROAD, HYTHE, KENT, CT21 6HH



C R Child & Partners
Barclays House, 11/13 High Street
Hythe, Kent CT21 5AD

T: 01303 267421

E: properties@crchildandpartners.co.uk

Please note, the information included within this brochure was correct at the time of going to press and certain details may have changed since printing. Floor plans, kitchen layouts and dimensions are taken from architectural drawings and are for guidance only. Dimensions stated are within a tolerance of plus or minus 50mm. Maximum dimensions are usually stated and there may be projections into these. Computer generated images are not to scale and landscaping is indicative. Finishes, colours and materials may vary from those shown. This brochure does not constitute any part of a contract, nor does it constitute an offer. We reserve the right to make alterations to the specification of the homes at any time during the course of the construction without prior notice.